
The Brunner Investment Trust PLC

March 2022

Matthew Tillett Marcus Morris-Eyton Christian Schneider







Value. Shared.



The Brunner Investment Trust Key Messages



Philosophy: Quality oriented, balanced portfolio delivering consistent returns



Capital growth: High conviction, active, global equity portfolio with a strong track record



Income: One of the highest yields in the sector with 50 years of dividend growth



Resources: Experienced PM team supported by AllianzGI's global investment platform

Source: Allianz Global Investors, March. 2021. Past performance does not predict future returns.



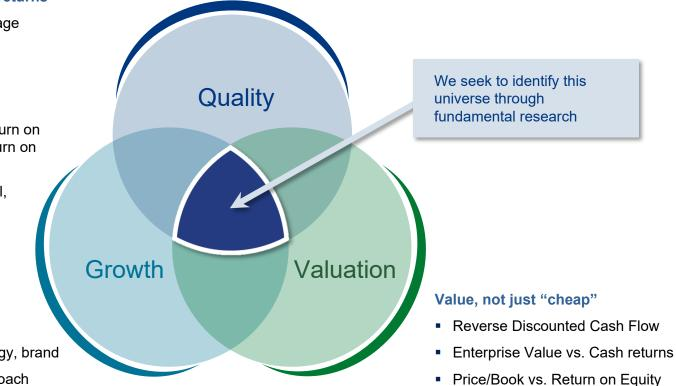
A Clear Investment Philosophy

Quality: Stable above average returns

- Long term competitive advantage
- Strong balance sheets
- High barriers to entry
- Management quality
- Stable / improving ROCE (Return on Capital Employed) / RoE (Return on Equity)
- Sound on ESG (Environmental, Social & Governance) issues

Secular growth

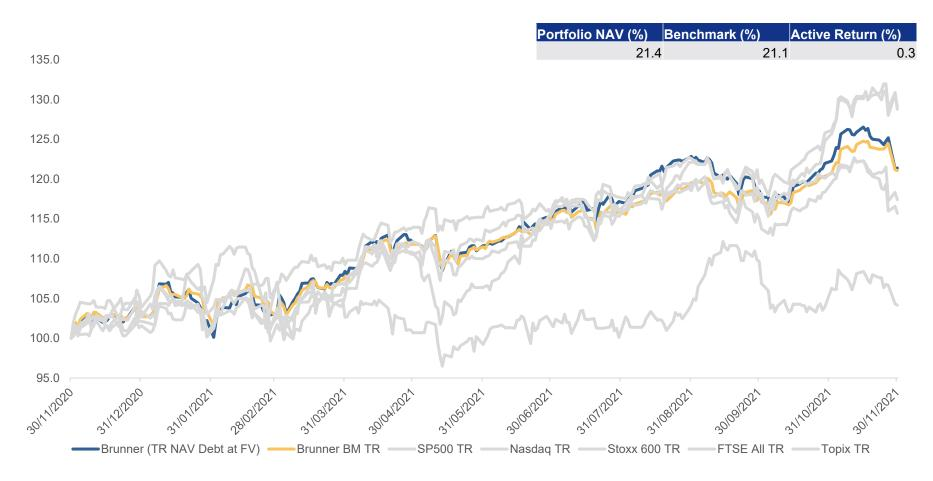
- Addressable market growth
- Sustainable growth technology, brand
- Long term, through-cycle approach
- Avoid structural decline



Dividends – an output not input



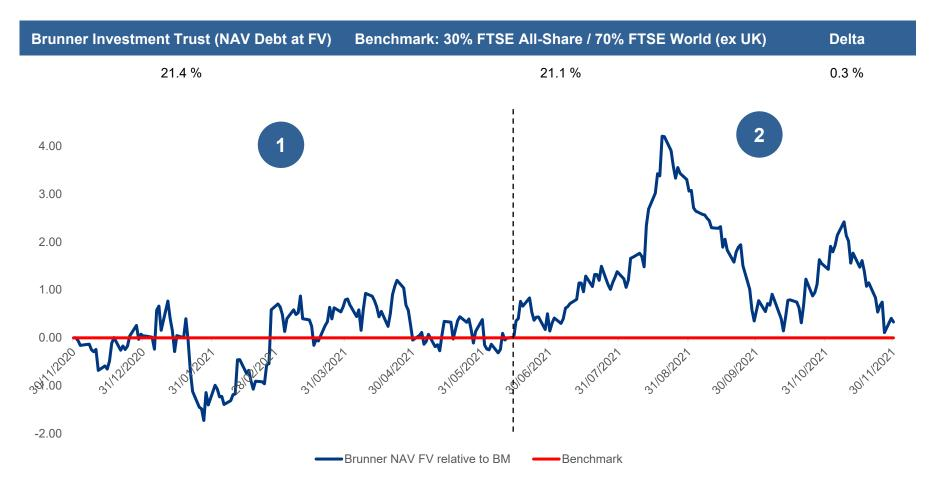
Strong Absolute Returns Performance rebased to 100



Source: AllianzGI UK/ Bloomberg as of November 30, 2021, GBP. Total Return. Cumulative returns. Benchmark is 30% FTSE All-Share and 70% FTSE World (ex UK) Index (£), (was 50/50 up to 21/03/17). Past performance does not predict future returns. This is no recommendation or solicitation to buy or sell any particular security.



Relative Performance 1 Year to November 30, 2021



Source: AllianzGI as of November 30, 2021, GBP. Total Return. Cumulative returns. Benchmark is 30% FTSE All-Share and 70% FTSE World (ex UK) Index (£), (was 50/50 up to 21/03/17). Past performance does not predict future returns. This is no recommendation or solicitation to buy or sell any particular security.



Performance Attribution (Impact at stock level on performance against benchmark) 1 Year to November 30, 2021

Positive Contribution	Performance Impact (%)	Negative Contribution	Performance Impact (%)
Novo Nordisk	0.7	Bright Horizons	-0.7
Microsoft	0.7	Visa	-0.6
Partners Group	0.7	Adidas	-0.6
Intuit	0.7	Munich Re	-0.6
Accenture	0.7	Iberdrola	-0.5
Sthree	0.6	Enel	-0.5
Stock Spirits Group	0.5	(Alphabet)	-0.6
UnitedHealth group	0.5	(Nvidia)	-0.6
St. James' Place	0.5	(Tesla)	-0.5
Charles Schwab	0.5	(Apple)	-0.5

Source: AllianzGI as of November 30, 2021. This is no recommendation or solicitation to buy or sell any particular security. A stock mentioned as example above will not necessarily be comprised in the portfolio by the time this document is disclosed or at any other subsequent date.



Significant Transactions: One year to November 30, 2021

Buys	Sales	
Baltic Classifieds Group	China Mobile	
Fleetcor Technologies	Citigroup	
Homeserve	Enel	
Jumbo SA	ITV	
MarketAxess Holdings	Lloyds Banking Group	
Paragon Banking Group	Stock Spirits Group	
RELX		

As of November 30, 2021. This is no recommendation or solicitation to buy or sell any particular security. A stock mentioned as example above will not necessarily be comprised in the portfolio by the time this document is disclosed or at any other subsequent date.

Marketaxess – Financials

Pioneer in Electronic Bond Trading

Allia

Quality: Marketaxess is a leading online platform for online bond trading. Network effect create a liquidity advantage, as well as raising barriers to entry. CFROI (Cash Flow Return on Investment) are consistently +20%.

Growth: Regulation and cost pressures incentivise the shift from voice to online trading. Annual organic growth since 2007 is 16%, with EPS (Earnings-per-Share) rising 26%. TAM (Total Addressable Market) remains massive with adjacent services.

Valuation. At the time of purchase, shares priced in 14% growth. Despite a premium, they have consistently grown into their multiple.

ESG: The company has invested in HR programs while better aligning employee and shareholder interests through remuneration. Exposure to cyber security risks is high but well managed.

Source: Allianz Global Investors as of August 31 2021. This is no recommendation or solicitation to buy or sell any particular security.

Stock Spirits Group – Consumer Staples

Market Leading Spirits Company in Eastern Europe

Global In

Quality: SSG has a long heritage of producing branded spirits. With dominant positions in the Czech Republic and Poland, SSG earns 20% EBITDA (earnings before interest, taxes, depreciation and amortisation) margins. Debt is low and the balance sheet is strong.

Growth: New management has refocused strategy on brand premiumisation, targeting more aspirational consumers and boosting margins. In more fragmented markets, SSG is pursuing M&A (mergers and acquisitions).

Valuation: When purchased, SSG traded at a substantial discount to large cap spirits peers, with a free cash flow yield of 7.5% and dividend yield of 3.9%.

ESG: SSG has devised a clear Sustainability roadmap focused on 'Planet, People and Processes' and in 2021 signed up to the UNGC (United Nations Global Compact).

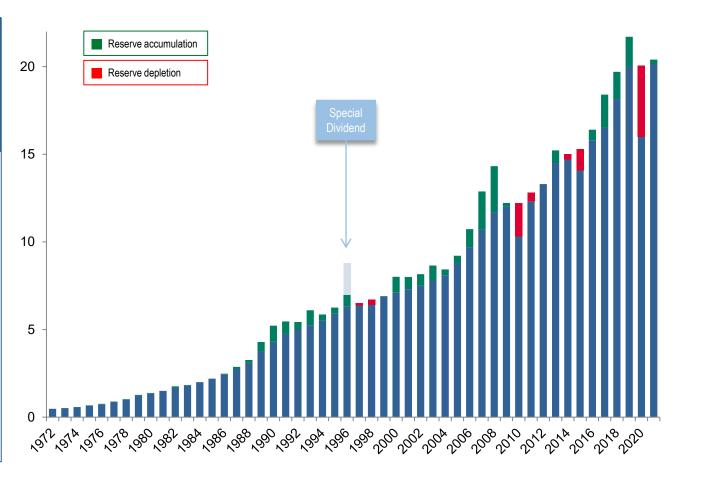
Source: Allianz Global Investors as of September 30, 2021. This is no recommendation or solicitation to buy or sell any particular security



Consistent Dividend Growth

50 Years of Rising Dividends*

- One of the sector's highest yielding trusts at 1.9%
- Pays out quarterly dividends
- Prudent capital allocation to ensure consistent dividend growth
- Strong revenue reserves of 24.7p per share
- Dividend growth ahead of inflation over the long term



Source: AllianzGI as at February 17, 2022, GBP. Net of fees. *Final dividend subject to shareholder approval at AGM.

Inflation

- Sanctions on Russia will continue to drive up energy prices, over and above the inflationary pressures resulting from Covid-19
- Labour shortages and lost capacity continue to present as longer-term structural effects
- Fundamental earnings growth, rather than cyclical exposure, tends to be the best long-term protection against inflation

Growth

- Near term economic growth expectations remain surprisingly robust, for the most part buoyed by reopening enthusiasm
- Yet many companies are lowering 2022 expectations in the face of lapping exceptional 2021 margins and cost pressures
- Structural trends such as digitalisation, the energy transition and ageing population offer more visibility for investors.

Valuation

- Conflict in Ukraine, combined with expectations of rate hikes has created a sentiment driven market with limited risk appetite
- The areas most affected have been "speculative growth" stocks on high valuations while cheaper defensives proved resilient
- Such conditions can create valuable opportunities in sustainable companies with strong earnings visibility and robust growth prospects

Source: Allianz Global Investors, February 28, 2022

Current Portfolio: Sectors and Top Holdings

Holding	Fund / %
Microsoft	4.9
Unitedhealth Group	4.2
Visa	3.4
Adidas	3.0
Roche	2.8
The Cooper Co.s	2.8
TSMC	2.6
Munich Re	2.6
Schneider Electric	2.2
Shell	2.1
Novo Nordisk	2.1
Abbvie	2.1
Microchip Technology	2.0
National Grid	2.0
Itochu Corp	2.0
Accenture	1.9
Estée Lauder	1.9
Ametek	1.9
AIA Group	1.8
Charles Schwab	1.8

Sector Positioning			Fund / %		
Industrials			19.5		
Financials	19.1				
Health Care	18.9				
Consumer Discretionary	13.7				
Technology	13.6				
Energy	3.9				
Utilities			3.2		
Consumer Staples	3.0				
Basic Materials			2.9		
Real Estate			0.9		
Regional Exposure	Fund / %		Fund / %		
North America	41.1	Asia ex Japan	6.7		
Europe ex UK	25.3	Japan	2.8		
UK	22.7	Australia	1.4		
Market Cap Exposure			Fund / %		
Over \$10bn			86.3		
\$5bn <= \$10bn			2.7		
< \$5bn			11.0		


Source: Allianz Global Investors as of February 28, 2022. Sectors are shown according to ICB Industries categorisation, excluding cash. This is no recommendation or solicitation to buy or sell any particular security. This is for guidance only and not indicative of future allocation.

Allianz (J) Global Investors



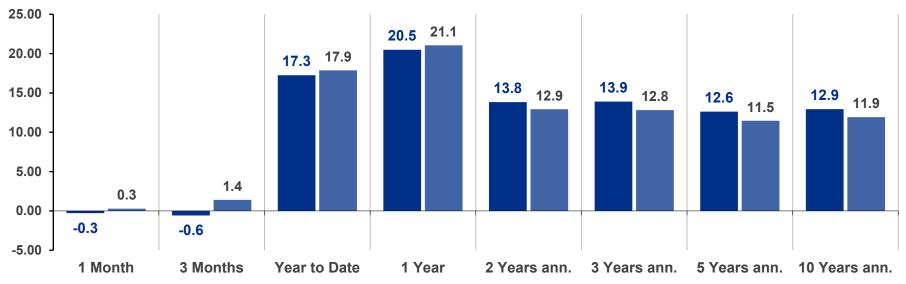
Appendix

A





Track Record of Performance Portfolio Returns



The Brunner Investment Trust PLC Ordinary GBP

70% FTSE WORLD SERIES WORLD EX UK GBP RETURN, 30% FTSE UK SERIES FTSE ALL SHARE RETURN GBP

Performance up to 30.11.2021 in GBP	1 Month	3 Months	Year to Date	1 Year	2 Years ann.	3 Years ann.	5 Years ann.	10 Years ann.
The Brunner Investment Trust PLC Ordinary GBP	-0.29	-0.58	17.26	20.49	13.83	13.90	12.62	12.93
70% FTSE WORLD SERIES WORLD EX UK GBP RETURN, 30% FTSE UK SERIES FTSE ALL SHARE RETURN GBP	0.29	1.40	17.87	21.06	12.92	12.82	11.46	11.92
Active Return vs BM*	-0.57	-1.98	-0.61	-0.57	0.91	1.09	1.16	1.01
Closing Prices Gross of Fees								

Source: AllianzGI UK as of November 30, 2021, GBP. Total Return. Benchmark is 30% FTSE All-Share and 70% FTSE World (ex UK) Index (£), (was 50/50 up to 21/03/17). Past performance does not predict future returns. This is no recommendation or solicitation to buy or sell any particular security.



Global Investment Resources

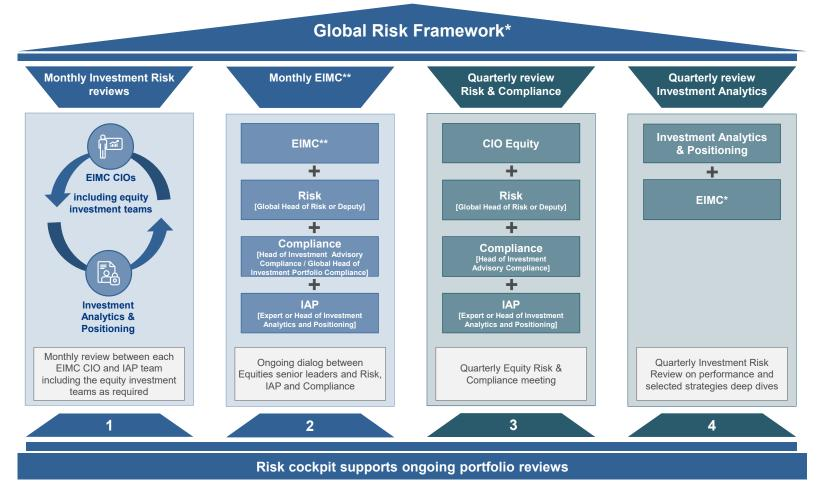


Global investment discussions facilitated by Salesforce Chatter

As of November 30, 2021



Equity Risk Framework



* This forms part of a wider risk framework where other risk categories than those named here also are subject to regular screening

** EIMC – Equity Investment Management Committee, group of senior investment leaders in Equities. Effective as of February 2022



Disclaimer

This is no recommendation or solicitation to buy or sell any particular security. Any security mentioned above will not necessarily be comprised in the portfolio by the time this document is disclosed or at any other subsequent date. Investment trusts are quoted companies listed on the London Stock Exchange. Their share prices are determined by factors including the balance of supply and demand in the market, which means that the shares may trade below (at a discount to) or above (at a premium to) the underlying net asset value.

The Trust seeks to enhance returns for its shareholders through gearing in the form of long-term debentures. Gearing can boost the Trust's returns when investments perform well, though losses can be magnified when investments lose value. You should be aware that this Trust may be subject to sudden and large falls in value and you could suffer substantial capital loss.

A trust's Net Asset Value (NAV) is calculated as available shareholders' funds divided by the number of shares in issue, with shareholders' funds taken to be the net value of all the company's assets after deducting liabilities. In line with current industry best practice NAVs are now shown that take into account the 'fair value' of debt. This means NAVs are calculated after allowing for the valuation of debt at fair value or current market price, rather than at final repayment value. NAVs with debt at market value provide a more realistic impact of the cost of debt, and thus a more realistic discount. It is the capital NAV that is shown, which excludes any income.

Investing involves risk. The value of an investment and the income from it may fall as well as rise and investors may not get back the full amount invested. The views and opinions expressed herein, which are subject to change without notice, are those of the issuer and/or its affiliated companies at the time of publication. The data used is derived from various sources, and assumed to be correct and reliable, but it has not been independently verified; its accuracy or completeness is not guaranteed and no liability is assumed for any direct or consequential losses arising from its use, unless caused by gross negligence or wilful misconduct. The conditions of any underlying offer or contract that may have been, or will be, made or concluded, shall prevail. **Past performance does not predict future returns**.

The Trust is a UK public limited company traded openly on the stock market. A ranking, a rating or an award provides no indicator of future performance and is not constant over time. You can purchase shares through a stockbroker. Shares in the Trust can be held within an ISA and/or savings scheme and a number of providers offer this facility. A list of suppliers is available on our website.

All data source Allianz Global Investors as at 30.11.21 unless otherwise stated. This is a marketing communication issued by Allianz Global Investors GmbH, an investment company with limited liability, incorporated in Germany, with its registered office at Bockenheimer Landstrasse 42-44, D-60323 Frankfurt/Main, registered with the local court Frankfurt/Main under HRB 9340, authorised by Bundesanstalt für Finanzdienstleistungsaufsicht (<u>www.bafin.de</u>). The Summary of Investor Rights is available at <u>https://regulatory.allianzgi.com/en/investors-rights</u>. Allianz Global Investors GmbH has established a branch in the United Kingdom, Allianz Global Investors GmbH, UK branch, 199 Bishopsgate, London, EC2M 3TY, <u>www.allianzglobalinvestors.co.uk</u>, deemed authorised and regulated by the Financial Conduct Authority. Details of the Temporary Permissions Regime, which allows EEA-based firms to operate in the UK for a limited period while seeking full authorisation, are available on the Financial Conduct Authority's website (<u>www.fca.org.uk</u>). Details about the extent of our regulation by the Financial Conduct Authority are available from us on request. AdMaster 2089475.



Active is:

Allianz Global Investors